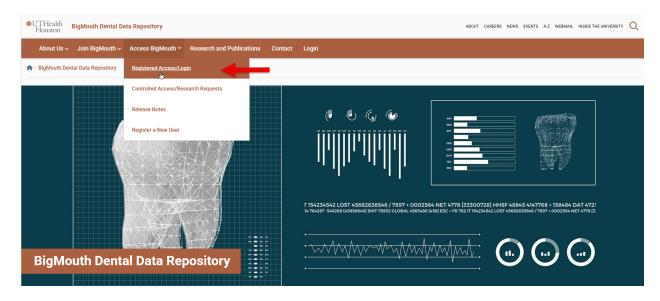
Registration: New Users

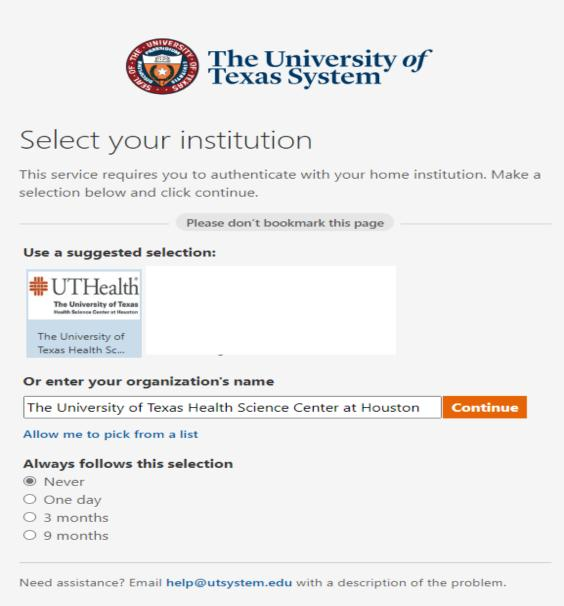
Step 1: Open the URL https://bigmouth.uth.edu/secure in a web browser and click on "Access BigMouth >> Registered Access/Login"



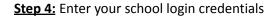
Step 2: Click on "Click here to log in"


UTHcalth Houston BigMouth Dental Data Repository	ABOUT CAREERS NEWS EVENTS A-Z WEBMAIL INSIDE THE UNIVERSITY Q
About Us 🗸 Join BigMouth 🗸 Access BigMouth 🗸 Research and Publications Contact Login	
♠ / BigMouth Dental Data Repository / Access BigMouth	
Already registered Click here to log in! You will be redirected to your institutions identity Alabality Click here for mail partnering and non-partnering institutions can no Click here for more information. The repository is generally always online except for daily system mails of this time period, please left us know if you experience any problement	Register a New User affiliated with the partnering institutions. equest data through the formal data request. itenance at 2:00 - 3:00 AM Central Time. Outside

<u>Step 3:</u> For InCommons Federation Members – Enter your organization's name in the "Organization name" section, and click 'Continue' button. You will now be redirected to the Single Sign-On Login page. Please use your organization's username and password to log in.



© The University of Texas System Privacy | Accessibility





Step 5: After logging in, first time users will need to request access to BigMouth. Users can request access by filling in the form shown below and then clicking on the "Click to Request Access" button.



Users can now log out by closing the browser.

